

Data Controller Console

Standard Operating Procedure (SOP)

Information Sharing Agreement & Data Processing Contract management via the Data Controller Console (DCC)

October 2017

Supported by and delivering for London's NHS, Public Health England and the Mayor of London

Content

Pur	Purpose/Scope4				
Mar	Management of this SOP4				
Bac	Background4				
Арр	Applies to				
DC	C User Groups	5			
Org	anisational Responsibilities	6			
1.	Starters and Leavers Policy	6			
2.	User Access Responsibilities	6			
3.	Training Responsibilities	6			
4.	Misuse and reporting defects within DCC	6			
5.	Training and Helpdesk service	6			
Org	anisation Sign up Procedure & Verification	7			
Pre	-requisites for Organisations using the DCC	7			
Who	o needs to be registered to use the DCC	7			
Log	-on to Data Controller Console	8			
Reg	jister Organisation	9			
Арр	prove / Reject Organisation's Submission1	1			
Upc	late Organisation Profile1	2			
Ada	Add Information Sharing Agreement				
Upc	Update Information Sharing Agreement				
Cre	Create a Data Processing Contract (DPC)16				
Aua	Audit & Reporting				
Oth	Other Related SOPs				
Refe	References and Related Policies				
Abb	Abbreviations / Definitions				

Version number:	1.0
Effective date:	Sept 2017
Review date:	Sept 2018
Author:	C. Meehan
Reviewed by	M. Haque and D. Roberts
Approved by:	C. Meehan

Document Version History

Version number	Reason for Change
0.1	First draft
0.2	Updated draft
0.3	Updated draft
0.4	Comments from A. Ghosh incorporated
0.5	Updated draft
0.6	Comments from M. Hall incorporated
0.7	Minor updates plus addition of 'Invite org to join ISA' section
0.8	User Roles
0.9	Updated for DCC release V1.2
1.0	Final version for release following QA
1.1	Updated for DCC Release V1.3

NOTE:

Readers should be aware that paper copies of this document may not be the latest available version.

The latest version, which superseded all previous versions, will be made available via (insert local organisation link).

Those to whom this procedure applies are responsible for familiarising themselves periodically with the latest version.

Purpose/Scope

The purpose of this Standard Operating Procedure (SOP) is to describe the process to be used by organisations for managing their Information Sharing Agreements (ISAs) and Data Processing Contracts (DPCs) and using the Data Controller Console application.

Management of this SOP

This SOP should be reviewed annually by all organisations using the Data Controller Console, unless there is an identified need to review the SOP as a result of planned process changes or significant software update.

The owner of the SOP should follow the standard policy for updating/reviewing SOPs, ensuring that all necessary parties are involved in the review and the final updated version is made available to all staff via the intranet.

Background

Many health and social care organisations (e.g. GPs, Acute Trusts) currently share information/data with each other to support effective care delivery, using Information Sharing Agreements (ISA's), resulting in many organisations having numerous discreet ISAs often sharing the same information to multiple recipients.

The process for managing these ISAs is time consuming and predominantly manual, with numerous paper documents that are hard to track for small and large organisations alike. ISA's also enable relationships between the organisations to develop on a local and regional level however the on-going management of the processes, the lag time to sign new agreements and the complex communication between multiple parties can slow information sharing down and make process complex and unable to keep up with demand.

With this in mind the Healthy London Partnership in consultation with stakeholders across London have co-designed and developed the Data Controller Console (DCC). The DCC is an online application that enables organisations to have visibility and aid administration of their ISAs, reducing time and effort for organisations involved. It will provide a safe and secure mechanism for organisations to create and join sharing networks and rationalise/reduce the number of ISAs in use through awareness of all current ISAs; making best use of resource and moving towards the concept of a 'Club' by developing a 'trusted' data sharing environment for organisations across geographies and organisational boundaries.

The Beta Release of the DCC will provide the functionality to;

- Register an organisation
 - Record relevant information governance details
 - o Identify key contacts for the organisation
 - Create User accounts
- Register ISAs
 - Record key ISA details
 - o Identify ISA contacts
- Manage ISAs
 - Search for ISAs
 - o Assign participating organisations to an ISA and invite them to 'join'
 - Manage requests

Enhancements in release 2 contain the following functionality:

- Audit & Reporting
 - Enables an organisation to view and extract information on ISAs that are associated with their organisation
- Organisation Tagging
 - Enables an organisation to add 'tag' groups based on the type of services the organisation provides, and the Boroughs these services are provided to
- Ability to search for an organisation by:
 - Services Provided and Boroughs Serviced
- Ability to delete a document uploaded in the ISA
- Ability to record an ISA that has no end date

For the purposes of this document, 'users' are those staff who as all/part of their role are required to access/use the DCC e.g. IG Manager, Caldicott Guardian etc.

Applies to

All staff (managerial, clinical and administrative) who manage the information sharing governance processes or contribute to the process.

It is suggested that every organisation will have a minimum of two Organisation Super Users to facilitate appropriate management and access to the DCC.

The DCC has four levels of User Groups defined, see table below.

DCC User Groups

Regional Super User (RSU)	A key role of the Regional Super User is to 'approve' or 'reject' organisations who request to join the data controller console 'club'. This user has access to ALL functionality (register organisation, create ISA, update Org and ISA, create users, update user details, upload docs etc.) INCLUDING the ability to 'Approve/Reject' an organisation's application
Organisation Super User	Key roles of the Organisation Super User are to manage their organisations ISAs (in conjunction with Active Users) and manage the creation of the User Accounts associated with their organisation
(OSU)	This user has access to ALL functionality (see examples above in RSU), EXCLUDING the ability to 'Approve/Reject' an organisation's application
Active User	A Key role of the Active User is to manage the organisations ISAs on a day to day basis
(AU)	This user has access to functionality for: View all details and Create ISA, Update ISA, Remove ISA, Upload docs and approve or reject an invitation to participate in an ISA, excluding the ability to amend their Organisations details and create User Accounts
View Only User (VOU)	This user has access to functionality for: View only

Organisational Responsibilities

1. Starters and Leavers Policy

It is the responsibility of the nominated organisation lead (insert contact details) to ensure that the 'users' of the DCC platform within their organisation is up to date i.e. users are added and removed in line with organisation's starters/leavers policy or a user has confirmed a change in role/responsibilities that impacts their user access profile.

2. User Access Responsibilities

The beta release of the DCC will be available to access via the web. To assist in managing access to the application there will be a requirement for each organisation to manage a 'whitelist' of contacts i.e. domain details of each user. Access to the application will be restricted to those domains that are registered on the Whitelist. It is the responsibility of the organisation to keep this list accurate and up to date and the Supplier informed.

The use of personal email accounts e.g. hotmail, gmail will not be supported/allowed.

In the current Beta Release access to the DCC will be managed via;

- Access only possible if email account domains on a managed 'whitelist' e.g. nhs.net
- Identifying named users from recognised organisations
- Restricting access to those with email address e.g. nhs.net, nhs.uk
- Password protected log on

3. Training Responsibilities

It is the responsibility of managers/supervisors that they and their staff, particularly new staff, have a full and comprehensive introduction to the DCC application, the supporting manual, digital systems and processes.

It is each individual's responsibility to ensure that they maintain their knowledge and arrange appropriate updates and training as necessary.

4. Misuse and reporting defects within DCC

The use of the DCC is for those persons who are required as part of their role to view/manage ISAs only.

It is the responsibility of each individual User to notify the nominated organisation lead (insert contact details) of any defects/issues that they may witness as a result of using the DCC, giving comprehensive details/screenshot where possible.

5. Training and Helpdesk service

Point of Contact - Please mention at the beginning of the call that it relates to the DCC (other services may also be using this contact number).

Hours of service:	Monday to Friday, 09:00 to 17:00 only
Email contact:	England.DccSupport@nhs.net
Phone contact:	011382 52330

If your question is regarding:

- Training or how to use the DCC Portal, you will hear from us on the current working day
- A specific technical issue in the system, we may need to investigate and get back to you within the next working day

Organisation Sign up Procedure & Verification

Pre-requisites for Organisations using the DCC

- 1. Organisations who wish to use the DCC application will need to be 'registered' via the online DCC process and must ensure that they are able to provide the following details;
 - a) ODS number
 - b) IG Toolkit level 2 to satisfactory or above
 - a. If you do not meet level 2 for all standards, you can provide an action plan to cover appropriate areas
 - c) ICO registration number
 - d) Contacts within the organisation:
 - i. For general communication
 - ii. For communication related to an specific ISA
 - iii. For those individuals that require access to use the DCC
- 2. Registration may be initiated by:
 - a. The organisation itself, by completing their registration details
 - i. With the application subsequently approved / rejected by the regional super user
 - b. A regional super user registering the organisation i.e. the registration details are completed on another organisations' behalf
 - i. With application details sent to the organisation to confirm
 - ii. Once the organisation confirms the application, it is reviewed and subsequently approved / rejected by the regional super user
- 3. Once an organisation is successfully registered, they will be able to add their information sharing agreements (ISAs) details.

Who needs to be registered to use the DCC

User	Example staff role	
Regional Super	At a level that embraces multiple individual entities/organisations e.g.	
User	CCG	
(RSU)	IG Manager	
	Senior Information Risk Owner [SIRO]	
Organisation	At individual entity/organisation level e.g. Acute Trust, GP Practice	
Super User		
	IG Manager	
(OSU)	 Senior Information Risk Owner [SIRO] 	
	Caldicott Guardian	
Active User	Any user who needs to manage ISAs on a day to day basis	
(AU)	IG Manager	
	Caldicott Guardian	

View Only User	Data Controller
(VOU)	Caldicott Guardian

Log-on to Data Controller Console

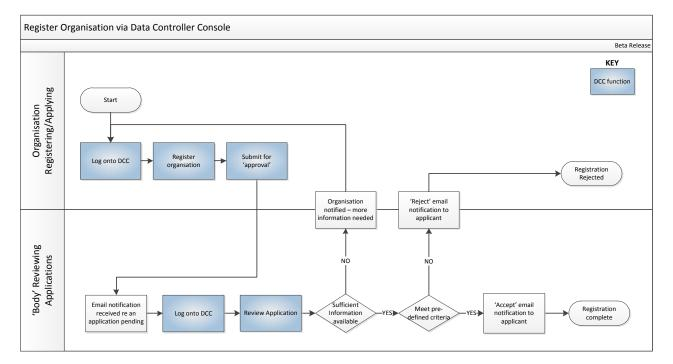
Log-on

Step	Task	Role(s) responsible
1	Access DCC via username and password	Users

Log-on: Exceptions

Step Ref	Exceptions	Actions
1	Unable to log-on (forgotten password)	Select 'Forgot your password?' link and enter the registered email address and await response
1	Unable to log-on as 'locked out' due to multiple log-on attempts	Select 'Forgot your password?' link and enter email address and await response
1	Unable to log-on (system down; planned/unplanned downtime)	Contact <insert contact="" details="" organisation=""> to seek information</insert>
1	User is assigned as a regional super user but also needs to be assigned as an organisational super user	Refer to 'Manage User Accounts' in the User Guide
1	User is assigned as an organisational super user but also wishes to be assigned as an regional super user	Contact the area Regional Super User and confirm that they will support your application to be assigned a RSU role. Complete DCC feedback form (General Comment option) and document request, identifying the name of the supporting RSU

Register Organisation



Preparation

Step	Task	Role(s) responsible
1	Have organisation details available;	Super User
	 ICO Registration Number ICO Expiry Date ODS Code Organisation Name Organisation Type (NHS/Local Authority/Third Party) Provide Direct Care (Y/N) Organisation Region (NWL, NEL, NCL, SWL, SEL) Organisation Tagging (Type of Services provided & 	
2	Boroughs Serviced by the organisation) Have list of organisation contacts, ideally at least two contacts,	Super User
	one of whom MUST be the designated Caldicott Guardian (registration cannot be submitted without this information) AND identify which contacts will need a DCC User Account created;	
	 First name Last name Role (role other details) Email Phone Mobile Create User Account (Y/N) 	
3	Know file location of relevant documents that may be uploaded to support registration process (optional)	Super User

Register Organisation

Step	Task	Role(s) responsible
1	Access DCC and complete organisation profile, including organisation contacts, identifying those who need user accounts and complete the Organisation Tagging	Super User
2	Application submitted	Super User

Register Organisation: Exceptions

Step Ref	Exceptions	Actions
2	Registered Organisation indicates that they haven't received the Invitation email	Access the DCC 'Organisations' tab. Ensure that the organisations status column reads 'Invited' (This feature doesn't work for Pending or Accepted, which means that one person from the organisation has already accepted the invitation). Select the ISA you are hosting in the 'Invited' status. Select the Resend Invite button adjacent to the organisations contact name.
2	Notification received that registration submission 'rejected'	Contact <insert contact="" details=""> to discuss</insert>
2	Notification received requesting 'more information required'	Access DCC and complete information as requested
2	Application submitted in error (no ISAs added)	Contact <insert contact="" details=""> to request application is removed/deleted</insert>
2	Application submitted in error (and ISAs added)	Contact <insert contact="" details=""> to request application is removed/deleted</insert>
2	Registered organisations have merged (and ISAs are in place)	Contact <insert contact="" details=""> (supplier) to request merger of organisations</insert>

User Accounts

Step	Task	Role(s) responsible
1	Notification received: new user account created and login required to update password	User

User Accounts: Exceptions

Step Ref	Exceptions	Actions
1	No user account notification received	Contact <insert contact="" details="" organisation=""> the Organisation Super User and check if you have been identified as a 'user' and confirm contact details are correct</insert>
1	Unable to perform actions needed within the DCC	Contact <insert contact="" details="" organisation=""> the Organisation Super User to understand the level of access granted and request a change to level of access e.g. 'view only' to 'active'</insert>
1	User unable to change account password	Contact <insert contact="" details="" organisation=""> for assistance</insert>
1	User account no longer required	Refer to local Starters & Leavers Policy or contact <insert contact="" details="" organisation=""></insert>

Approve / Reject Organisation's Submission

Approve/Reject Organisation's submission

Step	Task	Role(s) responsible
1	Access DCC and review submission from organisation	RSU
2	'Approve' submission	RSU

Approve/Reject Organisation's submission: Exceptions

Step Ref	Exceptions	Actions
2	Insufficient information in submission to support approval	Choose 'Request more information' option detailing the information required AND contact the submitting organisation in person to discuss
2	Supporting information does not meet the acceptance criteria	Choose 'Reject' option AND contact the submitting organisation in person to discuss

Update Organisation Profile

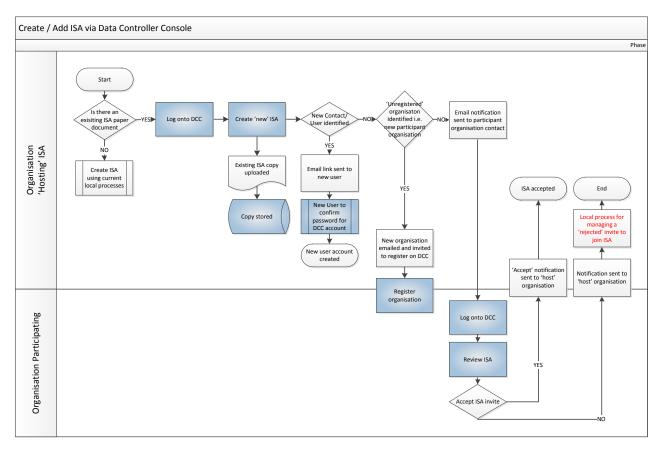
Update Organisation Profile

Step Ref	Task	Role(s) responsible
1	Access DCC and update/edit organisation profile, e.g. profile details, organisation contacts	RSU/OSU
2	Update saved	RSU/OSU

Update Organisation Profile: Exceptions

Step Ref	Exceptions	Actions
1	Unable to update/edit/save organisation details	Contact <insert details=""> to understand level of access granted and request change to level of access if appropriate</insert>

Add Information Sharing Agreement



ISA Preparation

Step	Task	Role(s) responsible
1	Have email notification that the organisation application complete i.e. registration successful	OSU
2	Ensure all copies of ISAs are available on local drive	OSU/AU
3	Have following ISA details readily available;Agreement Title	OSU/AU
	Description	
	Valid From Valid To (if on going ISA, then ISA review date)	
	 Valid To (if on-going ISA, then ISA review date) Version 	
	Owner/Custodian	
4	Have list of organisation contacts, ideally at least two contacts per Agreement, one of whom MUST be the Caldicott Guardian;	OSU/AU
	First name	
	Last name	
	Role	
	• (role other details)	
	Email Phone	
	Mobile	
	Notify of updates?	
5	Have other ISA related information available;	OSU/AU
	 Organisations involved/participating in the agreement Other parties involved (Data Processor / Sub Data Processor 	
	Data relates to direct/indirect care	

ISA Preparation: Exceptions

Step	Exception	Action
Ref		
1	No registration notification received	Check registration submitted online
		Contact < insert details> to confirm receipt of
		submission and that contact details are correct
2	ISA available as paper documents only	Scan and upload paper only copies to local drive
3	ISA 'Valid to' date exceeded	Contact Caldicott Guardian/Information Governance group to notify of expiry date (there may be cases where ISA has expired and the ISA has been superseded). If the ISA has no expiry date, then obtain a review date.

4	Caldicott Guardian not identified on agreement	Confirm CG contact for the ISA
4	Caldicott Guardian (CG) details not available	Obtain CG details as ISA addition cannot be completed without them

Add ISA

Step	Task	Role(s) responsible
1	Access DCC and go to 'ISA – Registry' to Create new ISA including Details, Contacts, Organisation and Non-Registered Organisations tabs	RSU, OSU, AU
2	'Save' details	RSU, OSU, AU

Add ISA: Exceptions

Ref to Step	Exceptions	Actions
2	ISA added in error	Select the Delete button adjacent to the uploaded document in the 'Details' tab. Documents deleted in error can be restored by contacting <insert contact<br="">details> (supplier)</insert>
2	ISA contact details are incorrect	Access DCC and update/edit details
2	ISA organisation identified as participating are incorrect	Access DCC and update/edit details
2	ISA data details are incorrect	Access DCC and update/edit details

Invite Organisation to join ISA

Step	Task	Role(s) responsible
1	Access DCC and go to 'ISA – Registry', select Organisations tab	RSU, OSU, AU
2	Select the organisation you would like to be involved in the particular ISA and 'add selected' Select the Select organisation button to search for the organisation(s) you would like to involve in this particular ISA by using their Name, Region, ODS code, Type of organisation or the Services provided or Boroughs serviced tags. Place a tick in the checkbox(s) then click the Select button to invite the organisation(s) to the ISA	RSU, OSU, AU

Step Ref	Exceptions	Actions
1	Unable to find an Organisation to invite to an ISA	Select the 'Non-Registered Organisations' tab and search for the organisation using Name, ICO number or ODS code

Update Information Sharing Agreement

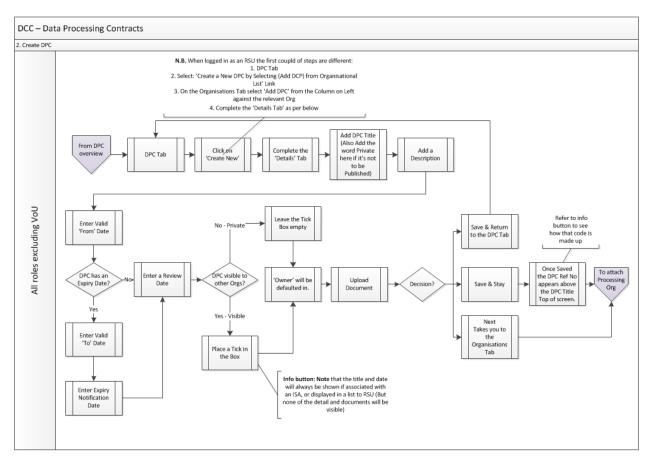
Update/Delete ISA

Step	Task	Role(s) responsible
1	Access DCC and update/edit ISA and give reason for update	RSU/OSU/AU
2	Access DCC an delete ISA and give reason for the deletion	
3	Update saved	RSU/OSU/AU

Update/Delete ISA: Exceptions

Step Ref	Exception	Action
1	Unable to update/edit/delete and save ISA details	Contact organisation super user to understand level of access granted and request change to level of access e.g. 'view only' to 'active' if appropriate

Create a Data Processing Contract (DPC)



DPC Preparation

Step	Task	Role(s) responsible	
1	Ensure all copies of DPCs are available on local drive	RSU, OSU, AU	
2	 Have following DPC details readily available; DPC Title Description Type Valid From Valid To (if on-going DPC, then DPC review date) Version If you wish the DPC to be 'Visible to others' 	RSU, OSU, AU	
3	 Have list of processing organisations Names, ICO Registration Numbers or ODS codes. Note: Important to note that the DPC may be between One data controller and several data processors, Several data controllers and several data processors, Several data controllers and one data processor. 	RSU, OSU, AU	

DPC Preparation: Exceptions

Step Ref	Exception	Action
1	DPC available as paper documents only	Scan and upload paper only copies to local drive
2	DPC 'Valid to' date exceeded	Contact Caldicott Guardian/Information Governance group to notify of expiry date (there may be cases where DPC has expired and the DPC has been superseded). If the DPC has no expiry date, then obtain a review date.

Create a DPC

Step	Task	Role(s) responsible
1	Access DCC and go to 'DPC' tab to Create new DPC including details and processing organisations	RSU, OSU, AU
2	'Save' details	RSU, OSU, AU

Create a DPC: Exceptions

Ref to Step	Exceptions	Actions
1	DPC document uploaded in error	Select the Delete button adjacent to the uploaded document in the 'Details' tab. Documents deleted in error can be restored by contacting <insert contact<br="">details> (DPC host)</insert>
1	DPC details are incorrect	Access DCC and update/edit details
1	DPC processing organisation identified as incorrect	Access DCC and update/edit details
1	DPC data details are incorrect	Access DCC and update/edit details

Attaching DPC to hosted ISA

Step	Task	Role(s) responsible
1	Access DCC and go to 'ISA-Registry' tab to open the ISA that the DPC will be associated with.	RSU, OSU, AU
2	Navigate to the 'DPCs' tab within the ISA and search for and attach your organisations DPC.	RSU, OSU, AU
3	'Save' the ISA.	RSU, OSU, AU

Ref to Step	Exceptions	Actions
2	DPC added in error	Select the Delete button adjacent to the uploaded DPC document in the 'DPCs' tab. Documents deleted in error can be restored by contacting <insert contact="" details=""> (supplier)</insert>
2	DPC organisation identified as participating are incorrect	Access DCC and update/edit details
2	DPC data details are incorrect	Access DCC and update/edit details

Attaching DPC to an ISA as a participant

Step	Task	Role(s) responsible
1	Access DCC and ensure that your organisation has Accepted the invitation to participate in the ISA and it is visible by your organisation.	RSU, OSU, AU
2	Access DCC and go to 'DPCs' tab in the participating ISA. Search for and Add your organisations DPC.	RSU, OSU, AU
3	'Save' details.	RSU, OSU, AU
4	The DPC will be attached once the host organisation of that ISA has accepted your request to attach your DPC.	RSU, OSU, AU

Attaching DPC to ISA as a participant: Exceptions

Ref to Step	Exceptions	Actions
2	DPC added in error	Select the Delete button adjacent to the uploaded document in the 'Details' tab. Documents deleted in error can be restored by contacting <insert contact<br="">details> (supplier)</insert>
2	Not able to view other DPCs / a DPC have a pad lock symbol.	This DPC is marked as private and you will need to contact the organisation hosting the ISA to request further information.
2	DPC organisation identified as participating are incorrect.	Access DCC and update/edit details
2	DPC data details are incorrect.	Access DCC and update/edit details

Audit & Reporting

Housekeeping Report

Step	Task	Role(s) responsible
1	Access DCC and select the 'Reports' tab	RSU
2	Select the Report Type drop-down and select the House Keeping Report	RSU
3	View data table or select the [Export Report] link to download the report into an excel spread sheet	RSU

Housekeeping Report: Exceptions

Step Ref	Exception	Action
3	Unable to view or download the Housekeeping report	Use the DCC Leave Feedback option from the banner bar to report the fault
1	Unable to access the functionality	Contact organisation super user to understand level of access granted and request change to level of access e.g. 'view only' to 'active' if appropriate

Non-Registered Organisations Report

Step	Task	Role(s) responsible
1	Access DCC and select the 'Reports' tab	RSU/OSU/AU/VOU
2	Select the Report Type drop-down and select the Non- Registered Organisations Report	RSU/OSU/AU/VOU
3	View the data table or select the [Export Report] link to download the report into an excel spread sheet	RSU/OSU/AU/VOU

Non-Registered Organisations Report: Exceptions

Step Ref	Exception	Action
1	Unable to view or download the Non-Registered Organisation report	Use the DCC Leave Feedback option from the banner bar to report the fault

1	Unable to access the functionality	Contact organisation super user to understand
		level of access granted and request change to
		level of access e.g. 'view only' to 'active' if
		appropriate

Summary Report

Step	Task	Role(s) responsible
1	Access DCC and select the 'Reports' tab	RSU/OSU/AU/VOU
2	Select the Report Type drop-down and select the Summary Report	RSU/OSU/AU/VOU
3	View the data table or select the [Export Report] link to download the report into an excel spread sheet	RSU/OSU/AU/VOU

Summary Report: Exceptions

Step Ref	Exception	Action
1	Unable to view or download the Summary report	Use the DCC Leave Feedback option from the banner bar to report the fault
1	Unable to access the functionality	Contact organisation super user to understand level of access granted and request change to level of access e.g. 'view only' to 'active' if appropriate

Other Related SOPs

<Organisation to insert IG related SOPs >

References and Related Policies

<Organisation to insert IG related policies, e.g. Starters & Leavers Policy>

Abbreviations / Definitions

ISA	Information Sharing Agreement	General term used to cover agreements that define the sharing/processing of data/information
DCC	Data Controller Console	An online application used to manage ISAs

RSU	Regional Super User	Provides the Approve/Reject authority for organisations applications
OSU	Organisation Super User	Manage their organisations' application
AU	Active User	DCC user who manage ISAs on a day to day basis
VOU	View Only User	DCC user who may need to view ISA information
ORG/org	Organisation	An individual entity/organisation
DC	Data Controller	A person responsible for controlling/sharing data/information
HST	Host	An entity/organisation that 'owns' the ISA
	Whitelist	A whitelist is a register of entities that are being provided a particular privilege, service. Entities on the list will be accepted, approved and/or recognized. Whitelisting is the reverse of blacklisting, the practice of identifying entities that are denied, unrecognised.
DPC	Data Processing Contracts	Data processing contract is a contract that sets out the legal responsibilities of the organisation being engaged to process the data on behalf of the data controller. This is in line with data protection legislation that requires contracts in place between a data controller and a processor in order to set out the nature of the processing, purposes, duration, types of data etc. Contracts are usually used where there is a financial element to the processing.
DPD	Data Processing Deeds	Data processing deed is similar to a DPC but is used in the event that financial elements are not included in the document. Some organisations use the term Data Processing Agreement instead of Data Processing Deed. In either case the document sets out the nature of the processing, purposes, duration, types of data etc
SLA	Service Level Agreements	Service level agreements are used throughout the NHS to list the minimal service requirements and or limits of the service to be provided by one organisation to another. They may be stand alone or sit alongside a service contract. These SLA's may also include directions on what can be done with data.

SC	Service Contracts	A contract for services to be provided by one or
		more organisation to another/others. An example
		of this could be a contract between the NHS and
		a third party when outsourcing services following
		a successful tendering process. These contracts
		will usually include a commercial element as well
		as the data sharing arrangements and as a result
		be highly commercially sensitive with implications
		for FOI responses.